
STRABAG SE demonstrates resilience and achieves best result to date

Full-Year Results 2024





Disclaimer

This presentation is made by STRABAG SE (the "Company") solely for use at investor meetings and is furnished to you solely for your information.

This presentation speaks as of April 2025. The facts and information contained herein might be subject to revision in the future. Neither the delivery of this presentation nor any further discussions of the Company with any of the recipients shall, under any circumstances, create any implication that there has been no change in the affairs of the Company since such date. None of the Company or any of its parents or subsidiaries or any of such person's directors, officers, employees or advisors nor any other person (i) accepts any obligation to update any information contained herein or to adjust it to future events or developments or lii) makes any representation or warranty, express or implied, as to, and no reliance should be placed on, the accuracy or completeness of the information contained in this presentation. None of the Company or any of its parents or subsidiaries or any of their directors, officers, employees and advisors nor any other person shall have any liability whatsoever (in negligence or otherwise) for any loss howsoever arising, directly or indirectly, from any use of this presentation. The same applies to information contained in other material made available at the meeting.

This document is selective in nature and is intended to provide an introduction to, and overview of, the business of the Company. Where any information and statistics are quoted from any external source, such information or statistics

should not be interpreted as having been adopted or endorsed by the Company as being accurate. This presentation contains forward-looking statements relating to the business, financial performance and results of the Company and/or the industry in which the Company operates. These statements generally are identified by words such as "believes", "expects", "predicts", "intends", "projects", "plans", "estimates", "aims", "foresees", "anticipates", "targets", and similar expressions. The forward-looking statements, including but not limited to assumptions, opinions and views of the Company or information from third party sources, contained in this presentation are based on current plans, estimates, assumptions and projections and involve uncertainties and risks. Various factors could cause actual future results, performance or events to differ materially from those described in these statements. The Company does not represent or guarantee that the assumptions underlying such forward-looking statements are free from errors nor do they accept any responsibility for the future accuracy of the opinions expressed in this presentation. No obligation is assumed to update any forward-looking statements.

By accepting this presentation, you acknowledge that you will be solely responsible for your own assessment of the market and of the market position of the Company and that you will conduct your own analysis and be solely responsible for forming your own view of the potential future performance of the Company's business.

Rounding differences may occur due to the use of automated calculation aids.





Stefan Kratochwill

- Born 1977 in Vienna
- Studied engineering management and mechanical engineering at Vienna's technical university (TU Wien)
- Joined the STRABAG Group as a trainee in 2003
- With STRABAG for over 20 years: Most recently as central division head and managing director of the Group's construction equipment subsidiary (BMTI), with responsibility for our > € 4.5 billion machinery and equipment fleet, as well as for 3,000 colleagues across 150 locations in 20 countries
- Shaped the Group's new strategy through his intersectional function as head of BMTI
- Appointed CEO of STRABAG SE in February 2025



Management Board complete, 2030 strategy execution underway









Dipl.-Ing. Stefan Kratochwill CEO

Central Divisions BMTI, CML, SID, TPA, ZT and Central Staff Divisions



Central Division BRVZ

Dipl.-Ing. (FH) Jörg RöslerMember of the Management Board

Segment North + West: Germany, Switzerland, Benelux, Scandinavia, Ground Engineering

Dipl.-Ing. Siegfried WankerMember of the Management Board

Segment International +
Special Divisions:
Tunnelling, International,
Infrastructure Development,
Real Estate Development,
Building Solutions, United Kingdom,
Energy Infrastructure,
STRABAG Hold Estate

Dipl.-Ing. (FH) Alfred WatzlMember of the Management Board

Segment South + East:
Austria, Poland, Czech Republic,
Slovakia, Hungary, Romania,
South-East Europe, Rest of Europe,
Construction Materials





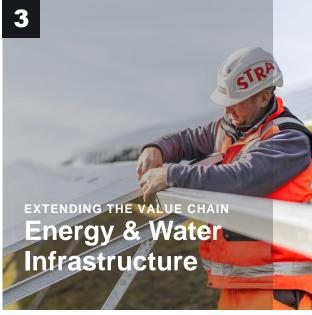


Key milestones achieved in strategy execution

- 1
- Acquisition of Georgiou Group successfully closed in Q1 2025
- Share of non-European business will **almost double** (to ~ 9%)
- Robust public investments going forward in Australia
- 2
- STRABAG PFS¹⁾ becomes building decarbonisation provider
- Output grew by 27% to > € 1.0 bn in 2024
- Organic growth and M&A in MEP²⁾ services
- 3
- New group division for: energy & water infrastructure, pipelines & smart cities
- Existing portfolio with € 300 mn annual output
- Buy-and-Build strategy to drive growth and scale











STRABAG delivers its best result to date



Output slightly above previous year

Key markets & Middle East up; declines in Austria & Hungary as expected

New record order backlog

Growth in all core markets; Q4 confirms turnaround in residential construction

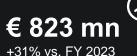
Exceptionally high EBIT margin

Positive earnings effects, primarily from the North & West segment





Resilience in a mixed market environment



Net income¹⁾ at all-time high

Sustainable earnings growth remains key priority



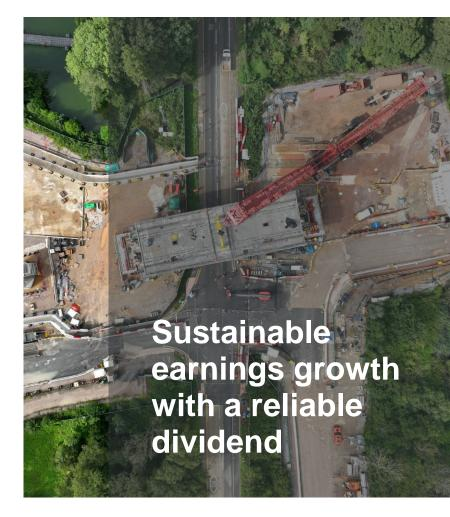
Net cash position further strengthened

Strong cash and capital position reflects healthy balance sheet



Higher dividend proposal for 2024

Proposed distribution fully in line with Group's dividend policy





(2)



Strong infrastructure, improving building construction

STRABAG more than offsets declining trends in individual construction segments



- Positive trends in transportation infrastructures and civil engineering
- Growing demand for energy transition projects




- First signs of a trend reversal in residential construction confirmed in Q4 2024
- Continued solid business activity in public building construction



- Shift from private to public customers continued in 2024
- Trend expected to ease with further decreasing interest rates









New projects reflect strategic priorities













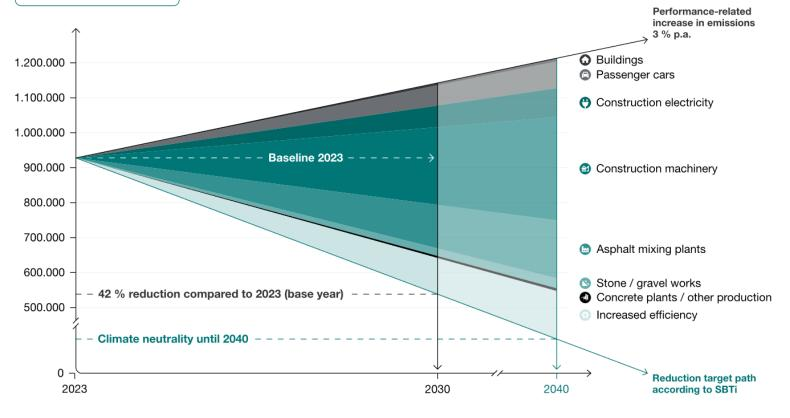
- Civil engineering works –
 German energy infrastructure
 projects SuedOstLink and
 SuedLink
- 2 Shipping lock replacement Kriegenbrunn
- Reconstruction and extension of F.D. Roosevelt University Hospital
- Sea la Vie residential project, Yas Island/Abu Dhabi
- Eglinton Crosstown West Extension, Toronto (rapid transit line)
- 6 New headquarters of Česká spořitelna

Operational segment: North + West South + East International + Special Divisions



Science-based climate target for STRABAG





STRABAG commits to SBTi


- STRABAG is pursuing a science-based reduction plan for its CO₂e emissions
- Commitment to the 1.5°C target of the Paris Agreement
- Plan reviewed and aligned with the requirements of the Science Based Targets Initiative (SBTi)

2030 Near-term target



2040 Long-term target Climate neutrality



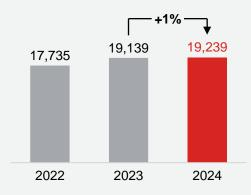




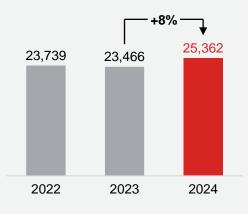
FINANCIAL REVIEW 2024

Output and order backlog at record highs

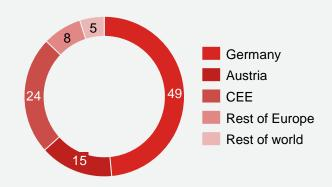
Output volume | € mn



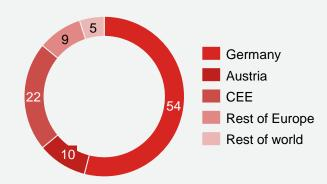
Order backlog | € mn



Output volume by region | %



Order backlog by region | %



Output slightly above previous year

- Strong growth in Poland and in the German infrastructure and building solutions business
- Output also up in Italy and the Middle East
- Decline in Austria and Hungary as expected

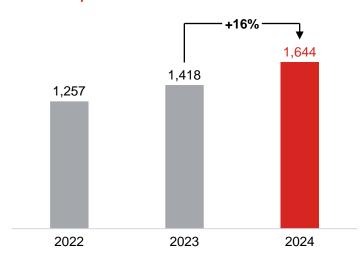
Backlog exceeded € 25 bn mark

- Significant growth in infrastructure and civil engineering in Germany
- Notable increases also observed in Poland, Austria, Slovakia and Romania
- Decline in the United Kingdom due to the ongoing completion of major projects



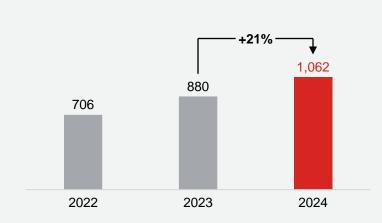
Exceptionally high EBIT margin

EBITDA | € mn



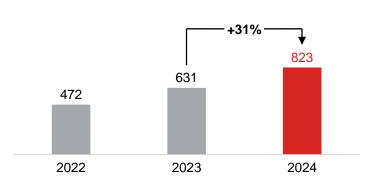
• EBITDA margin of 9.4% (2023: 8.0%)

EBIT | € mn



- Depreciation and amortisation increased to € 582.3 mn (2023: € 538.1 mn)
- EBIT exceeded € 1.0 bn mark for first time;
 EBIT margin up to 6.1% (2023: 5.0%)
- Positive earnings effects in the North + West and International + Special Divisions segments

Net income after minorities | € mn



- Net interest income increased to € 75.4 mn (2023: € 44.1 mn), driven by favourable net cash position (31 Dec. 2024: € 2.9 bn)
- Effective tax rate of 27.2% (2023: 31.5%)
- Net income at a new record level



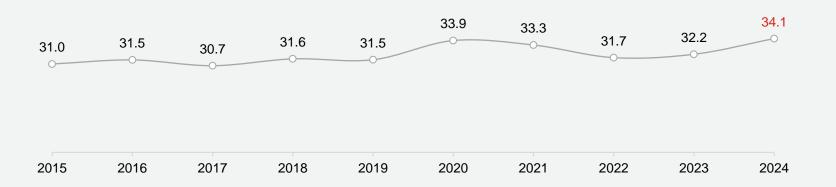
FINANCIAL REVIEW 2024

Robust and sustainable balance sheet

Net debt (+) / Net cash (-) | € mn



Equity ratio | %



Cash position further strengthened

- Further increase in cash & cash equivalents
- Reduction in advance payments not yet materialised

Equity ratio sustainably above 30%

- Renewed increase in equity highlights organic capital generation capacity
- Significantly above minimum target of 25%

Investment grade rating

- S&P rating: BBB+, stable
- Upgraded in September 2024



FINANCIAL REVIEW 2024

Strong cash position maintained

Cash development in | € mn



€mn	2024	2023
Cash and cash equivalents at the beginning of the period	3,450	2,702
Cash flow from earnings	1,430	1,305
Δ Working Capital	-42	511
Cash flow from operating activities (CFO)	1,387	1,817
Cash flow from investing activities (CFI)	-750	-655
Cash flow from financing activities (CFF)	-354	-431
Net change in cash and cash equivalents	284	731
FX changes	-11	18
Cash and cash equivalents at the end of the period	3,724	3,450

Secure financial flexibility

- CFO at upper end of multi-year average
- Working capital nearly balanced, after unexpected reduction in previous year
- CFI as expected, more negative due to higher investments made under our 2030 strategy
- Cash and surety credit lines of € 8.8 bn as at 31 Dec. 2024
- No bonds outstanding as at 31 Dec. 2024








Strong performance across all operating segments













4th, non-operating segment "Others", output volume < 1%, not shown

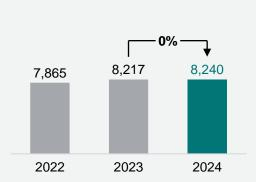


North + West: Germany drives backlog growth

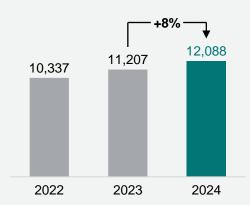
Key Indicators

€mn	2024	2023	Δ%
Output volume	8,240	8,217	0
Revenue	7,221	7,280	-1
Order backlog	12,088	11,207	8
EBIT	693	645	7
EBIT margin (% of rev.)	9.6	8.9	
Employees (FTE)	22,392	22,136	1

Output volume | € mn



Order backlog | € mn



Performance 2024

Output volume

- strong German infrastructure and civil engineering business
- weak residential construction market in Germany

EBIT

- higher capacity utilisation in December due to mild weather
- agreements on supplementary claims towards year-end
 - → performance exceeded expectations in Germany

Order backlog

driven by German infrastructure and civil engineering



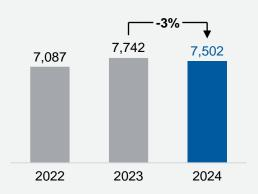


South + East: Strong order growth in CEE and SEE

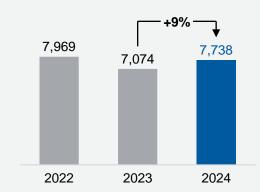
Key Indicators

€mn	2024	2023	Δ%
Output volume	7,502	7,742	-3
Revenue	7,124	7,344	-3
Order backlog	7,738	7,074	9
EBIT	388	393	-1
EBIT margin (% of rev.)	5.4	5.3	
Employees (FTE)	26,852	27,057	-1

Output volume | € mn



Order backlog | € mn



Performance 2024

Output volume

- declines as expected in Austria (weak residential construction market) and Hungary (public investment freeze and withheld EU funds)
- strong output growth in transportation infrastructures in Poland

EBIT

- further earnings improvements in Southeast European markets
- high result of the previous year could not be repeated in Austria

Order backlog

- substantial growth in almost all of the Group's core markets
- strongest increases in Slovakia, Slovenia, Romania and Croatia
- stabilisation in Austria



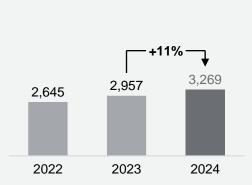


International + Special Divisions: Building solutions up significantly

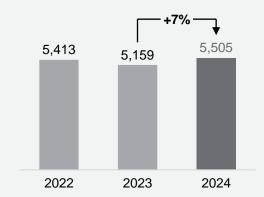
Key Indicators

€mn	2024	2023	Δ%
Output volume	3,269	2,957	11
Revenue	3,059	2,984	3
Order backlog	5,505	5,159	7
EBIT	-2	-132	n.a.
EBIT margin (% of rev.)	-0.1	-4,4	
Employees (FTE)	21,255	20,360	4

Output volume | € mn



Order backlog | € mn



Performance 2024

Output volume

- largest increases in Germany (real estate development and tunnelling)
- output growth in the Benelux region (acquisitions in building solutions)

EBIT


 lower negative impact on earnings in volatile international project business compared to previous year

Order backlog

 growth primarily in Germany (acquisition in building solutions), Poland (real estate project developments) and Austria (tunnelling and tunnel equipment projects)



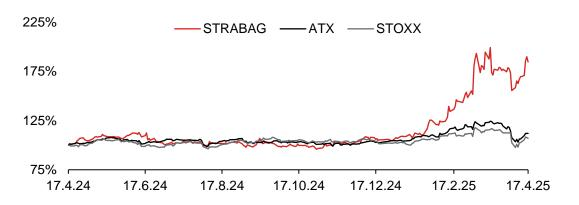




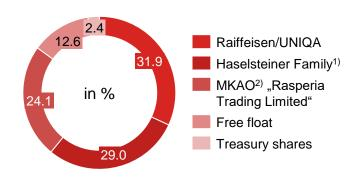


STRABAG on the capital markets

STRABAG share price development



Shareholder structure | April 2025



Consensus

	2024e	2025e	2026e
Revenue (€ mn)	17,501	18,943	19,733
Clean EBIT incl. associates (€ mn)	1,030	905	953
Reported net income after minorities (€ mn)	737	642	657
Dividend per share (€)	2.27	2.30	2.35
Reported EPS (€)	6.11	5.55	5.69
P/E	6.9	9.3	9.7

Analyst recommendations



¹⁾ As of 21 March 2025, the Haselsteiner family sold 2,000,000 STRABAG shares to institutional investors in a private placement by means of an accelerated bookbuilding process.
2) The ongoing asset freeze in line with EU sanctions prohibits MKAO "Rasperia Trading Limited" from exercising all rights associated with its STRABAG SE shares.



STRABAG SE

BBB+, outlook stable

ISIN: AT000000STR1

No. of shares: 118.2 mn

Bloomberg: STR:AV Reuters: STRV.VI

S&P Rating:

VSE: STR

Listed on the Vienna Stock Exchange (VSE) since 2007

Significant increase in output expected for 2025



In 2024, we again demonstrated our financial strength and achieved the best results in our company history. A record order backlog with pioneering projects in areas such as infrastructure, energy and high-tech production provides a promising foundation for the year 2025.

Stefan Kratochwill CEO

Output volume

Based on high order backlog and expected contributions from acquisitions

EBIT margin

EBIT margin target raised due to first effects of Strategy 2030

Net investments

Cash flow from investing activities

~ € 21 bn ≥ 4.5%



≤€ 1,1 bn

Financial calendar 2025





Contact

Marco Reiter Head of Investor Relations



Asmir Music Investor Relations Manager asmir.music@strabag.com



Natascha Schulz Investor Relations Manager natascha.schulz@strabag.com



STRABAG SE Donau-City-Str. 9 1220 Vienna | Austria







ANNEX

Consolidated income statement (excerpt)

€mn	2024	2023	Δ%
Output volume	19,238.80	19,139.14	1
Revenue	17,422.22	17,666.54	-1
Changes in inventories/own work capitalised	221,16	161.69	37
Other operating income	258.64	302.31	-14
Construction materials, consumables and services used	-10,463.01	-11,275.08	7
Employee benefits expense	-4,905.50	-4,540.90	-8
Other operating expense	-1,115.28	-1,086.60	-3
Share of profit or loss of equity-accounted investments	148.72	144.13	3
Net income from investments	77.23	46.22	67
EBITDA	1,644.18	1,418.31	16
EBITDA margin (%)	9.4	8.0	
Depreciation and amortisation expense	-582.29	-538.12	-8
EBIT	1,061.89	880.20	21
EBIT margin (%)	6.1	5.0	
Net interest income	75.42	44.13	71
Income tax expense	-308.98	-290.93	-6
Net income	828.33	633.39	31
attributable to: non-controlling interests	5.33	2.88	85
attributable to: equity holders of the parent (consolidated profit)	823.00	630.51	31
Earnings per share (€)	7.35	6.30	17



Consolidated statement of financial position (excerpt)

Assets

€mn	31.12.2024	31.12.2023
Goodwill and other intangible assets	585	524
Rights from concession arrangements	432	453
Property, plant and equipment/Investment property	3,221	2,884
Equity-accounted investments	526	541
Other investments	232	219
Receivables from concession arrangements	370	428
Other financial assets	336	319
Deferred tax	120	110
Non-current assets	5,822	5,477
Inventories	1,552	1,256
Receivables from concession arrangements	58	54
Contract assets	1,237	1,283
Trade and other receivables	2,282	2,185
Cash and cash equivalents	3,724	3,451
Current assets	8,853	8,229
Assets	14,675	13,706

Equity and liabilities

€mn	31.12.2024	31.12.2023
Share capital	118	103
Capital reserves	1,732	1,748
Retained earnings and other reserves	3,127	2,540
Non-controlling interests	22	18
Equity	5,000	4,409
Provisions	1,339	1,337
Financial liabilities ¹⁾	633	626
Other financial liabilities	34	28
Deferred tax	282	237
Non-current liabilities	2,288	2,228
Provisions	1,313	1,157
Financial liabilities ²⁾	295	273
Contract liabilities	1,540	1,336
Trade payables	2,791	2,791
Other current liabilities	1,448	1,513
Current liabilities	7,387	7,069
Equity and liabilities	14,675	13,706



¹⁾ Thereof non-recourse bank debt from concession arrangements in the amount of T€ 307,753 (2023: T€ 325,628)

²⁾ Thereof non-recourse bank debt from concession arrangements in the amount of T€ 204,818 (2023: T€ 184,040)

Developments following Russia's invasion of Ukraine (1/3)

Mar. 2022	Haselsteiner family foundation terminates the former syndicate agreement of 2007 – with UNIQA Group, Raiffeisen Group and MKAO "Rasperia Trading Limited" (Rasperia) – as of 31.12.2022
Apr. 2022	EU sanctions against Oleg Deripaska, who – at that time – controlled Rasperia
May 2022	Recall of Thomas Bull, the member of the Supervisory Board delegated by Rasperia
May 2022	Court action by Rasperia against resolutions of 18th AGM 2022 – pending
Jul. 2022	Court action by Rasperia against resolutions of EGM 2022 – pending
Aug. 2022	Austrian core shareholders (Haselsteiner family and UNIQA/Raiffeisen) of STRABAG SE agree on the new syndicate agreement
Aug. 2022	Austrian core shareholders make mandatory offer as a result of Rasperia asset freeze imposed by EU
	The asset freeze prohibited and still prohibits Rasperia from exercising all rights associated with its STRABAG SE shares. This had the following consequence in accordance with the Austrian Takeover Act: the remaining core shareholders acquired "passive control" over STRABAG SE. By law, this triggered a restriction of the voting rights of the Austrian core shareholders to a combined 26% even though they effectively held 57.8% of the shares.
	To lift those legal restriction on voting rights, it was necessary to make an anticipatory mandatory offer. Pursuant to the Austrian Takeover Act, the voting right restriction ceased to apply following settlement of the offer.



Developments following Russia's invasion of Ukraine (2/3)

Feb. 2023	Anticipatory mandatory offer completed 2.7% ¹⁾ tendered for sale, acquired by STRABAG SE (shown as treasury shares)
Jun. 2023	Capital measures to reduce share of Rasperia to below 25% unanimously adopted by the 19th AGM
Dec. 2023	Major holdings notifications reveal that Iliadis JSC had concluded a purchase agreement for all shares in Rasperia, and Oleg Deripaska has relinquished his (indirect) control; transfer of shares was still subject to conditions
Dec. 2023	Raiffeisen Bank International AG (RBI) announced that it intended to acquire 28,500,000 shares of Rasperia in STRABAG SE
Mar. 2024	 Ordinary non-cash capital increase as the final step of the implemented capital measures – consequences: Participation held by Rasperia fell from 27.8% to 24.1% Oleg Deripaska no longer a beneficial owner (UBO) of STRABAG SE
Mar. 2024	Major holdings notifications from Oleg Deripaska and Iliadis JSC: Share transfer of Rasperia to Iliadis as new shareholder has been implemented
May 2024	RBI cancels transaction over STRABAG shares (according to RBI they were unable to obtain the "required comfort" from the relevant authorities)
May 2024	U.S. Department of the Treasury's Office of Foreign Assets Control (OFAC) sanctions inter alia Iliadis JSC; according to OFAC, the transaction involving the STRABAG shares (transfer to Iliadis JSC) would have served as a scheme to circumvent the existing sanctions regimes. Rasperia also (for the first time) was directly listed as sanctioned entity due to being owned and/or controlled by the participants of the aforementioned evasive transaction.



¹⁾ Due to the ordinary non-cash capital increase in March 2024, the total of treasury shares held by STRABAG SE decreased from 2.7% to 2.4%.

Developments following Russia's invasion of Ukraine (3/3)

Jun. 2024	Rasperia and Iliadis JSC sanctioned by EU following the described transaction
Sep. 2024	Capital measures to reduce the stake held by Rasperia from around 27.8% to around 24.1% became legally effective and binding
Sep. 2024	STRABAG SE, the Austrian core shareholders, and AO Raiffeisenbank were sued by Rasperia in a Russian state court (Kaliningrad). The claimed compensation of originally € 1.9 billion is to be collected in Russia from funds of Russian AO Raiffeisenbank, as enforcement in Europe would not be possible for Rasperia.
Oct. 2024	 Austrian core shareholders have filed a claim with a court of arbitration in Amsterdam concerning the rights of first refusal laid out in the 2007 (old) syndicate agreement. They claim: the right of first refusal would still be valid (notwithstanding the termination of the old syndicate agreement) said right of first refusal was triggered by a change of control (due to the transfer of Rasperia to Iliadis in March 2024) The core shareholders will apply for sanctions related approval with all relevant authorities before any share transfer.
Dec. 2024	STRABAG SE received major holdings notifications from Iliadis JSC and MKAO Valtoura Holdings Limited (Valtoura); according to these notifications, Rasperia has been transferred back from Iliadis to its former parent company Valtoura. No further notification from any legal or natural person was provided (thus seemingly Rasperia is not being controlled by such).

